

HSBC Managed Portfolios Limited

HSBC Managed Portfolios Fund Limited - World Selection 4

Monthly report 31 March 2024 | Share class IC



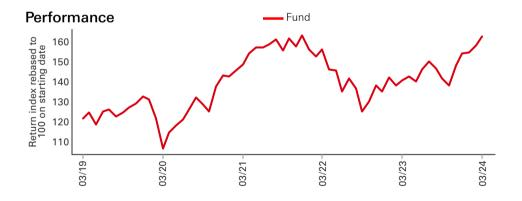
Investment objective

The principal objective of the World Selection portfolios is total return over time while attempting to limit risk through investment in a diversified portfolio of mutual funds. Investors in this portfolio will have a high risk tolerance and/or a long investment time horizon.



Main risks

- The Fund invests in bonds whose value generally falls when interest rates rise. This risk is generally greater the longer the maturity of a bond investment and the higher its credit quality. The issuers of certain bonds, could become unwilling or unable to make payments on their bonds and default. Bonds that are in default may become hard to sell or worthless. The value of investible securities can change over time due to a wide variety of factors, including but not limited to: political and economic news, government policy, changes in demographics, cultures and populations, natural or human-caused disasters etc.
- The Fund may invest in Emerging Markets, these markets are less established, and often more volatile, than developed markets and involve higher risks, particularly market, liquidity and currency risks.
- Investment Leverage occurs when the economic exposure is greater than the amount invested, such as when derivatives are used. A Fund that employs leverage may experience greater gains and/or losses due to the amplification effect from a movement in the price of the reference source.



Share Class Details **Kev metrics** NAV per Share USD 302.14 Performance 1 month 2.93% Sharpe ratio 3 years 0.04 **Fund facts** UCITS V compliant No Dividend treatment Accumulating Dealing frequency Weekly 17:00 Bermuda Valuation Time LISD Share Class Base Currency Domicile Bermuda 16 October 2002 Inception date Fund Size USD 64,325,066 Managers **Barrie A King** Fees and expenses **USD 200,000** Minimum Initial Investment 1.350% Management fee Codes ISIN BMG468AP1967 **HSBCGIC BH** Bloomberg ticker

Source: HSBC Asset Management, data as at 31 March 2024

Performance (%)	YTD	1 month	3 months	6 months	1 year	3 years ann	5 years ann
IC	5.75	2.93	5.75	15.14	15.70	3.12	6.03
		31	1/03/23-	31/03/22-	31/03/21-	31/03/20-	31/03/19-
Rolling Performance (%)		3	1/03/24	31/03/23	31/03/22	31/03/21	31/03/20
IC			15.70	-9.79	5.08	39.93	-12.65

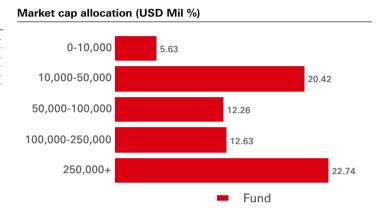


Asset allocation (%)	Fund
Global Equity	73.68
Global Government Bond	4.28
Global Corporate Bond	1.52
Global High Yield Bonds	1.56
Global Asset Backed Bonds	0.33
Emerging Market Debt - Hard Currency	2.42
Emerging Market Debt - Local Currency	2.55
Global Inflation Linked Bonds	0.32
Property	3.04
Trend Following	2.79
Commodities	3.06
Cash/Liquidity	0.35
Listed Infrastructure	4.10

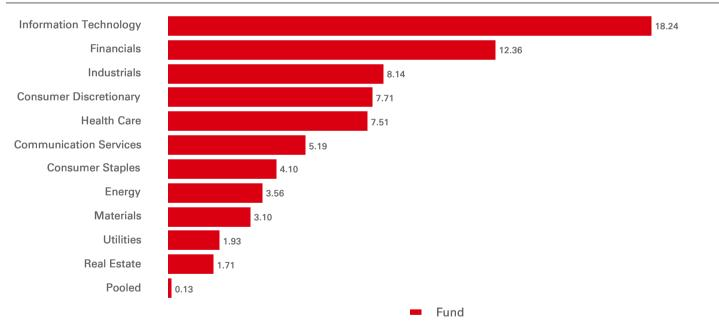
Top 10 Holdings	Weight (%)
HSBC FTSE All-World Index Instl Acc	19.11
HSBC American Index Institutional Acc	11.40
HSBC Multi Factor Worldwide Eq ETF	11.06
SPDR? S&P 500 ETF Trust	6.92
HSBC Japan Index Instl Acc	4.36
HSBC GIF Global Infrastructure Equity ZD	4.10
iShares MSCI USA Quality Factor ETF	3.93
HSBC GIF Global RE Eq ZC	3.04
iShares 20+ Year Treasury Bond ETF	2.68
HSBC GIF Global FM Local Dbt ZD	2.55

Equity top 10 holdings	Location	Sector	Weight (%)	
Microsoft Corp	United States	Information Technology	3.22	
Apple Inc	United States	Information Technology	2.66	
NVIDIA Corp	United States	Information Technology	2.25	
Alphabet Inc	United States	Communication Services	1.67	
Amazon.com Inc	United States	Consumer Discretionary	1.40	
Meta Platforms Inc	United States	Communication Services	1.18	
Eli Lilly & Co	United States	Health Care	0.68	
Broadcom Inc	United States	Information Technology	0.67	
Visa Inc	United States	Financials	0.53	
Berkshire Hathaway Inc	United States	Financials	0.50	

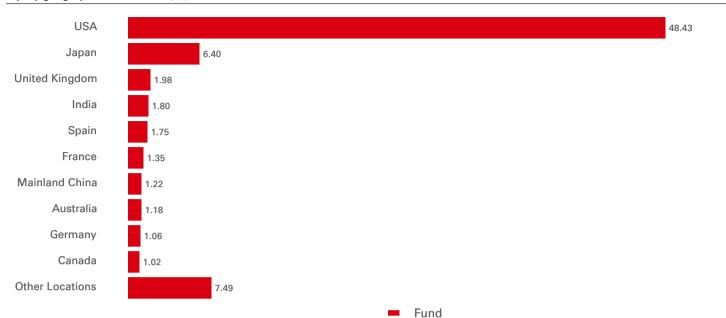
Equity characteristics	Fund	Reference benchmark
Average Market Cap (USD Mil)	488,662	
Price/earning ratio	17.31	
Portfolio yield	1.96%	



Equity sector allocation (%)



Equity geographical allocation (%)



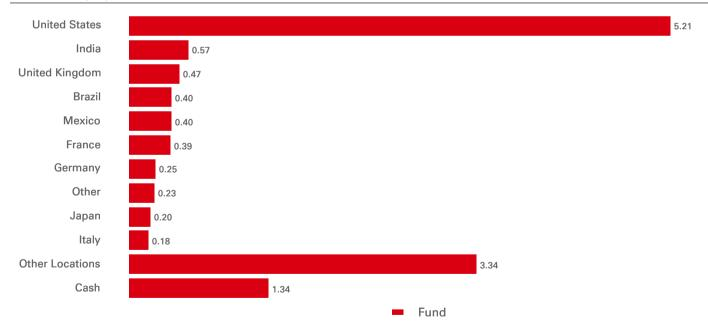
Fixed Income Characteristics	Fund	Reference benchmark	-	
Yield to worst	6.11%			
Yield to maturity	6.11%			
Option Adjusted Duration	7.58			
Rating average	A-/BBB+			

Credit rating (%)	Fund	benchmark	Relative
AAA	0.51		
AA	4.22		
A	1.30		
BBB	2.55		
BB	1.71		
В	0.95		
CCC	0.21		
CC	0.02		
С	0.01		
D	0.05		
NR	0.11		
Cash	1.34		

Reference

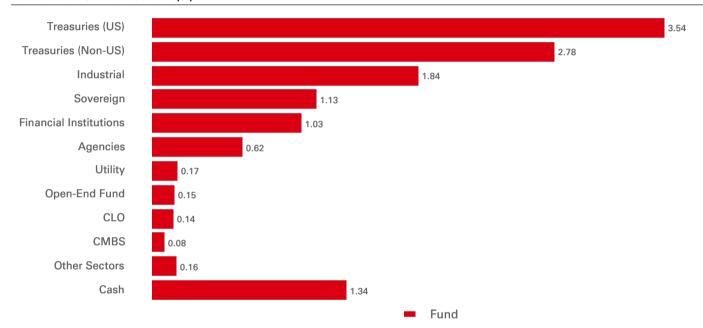
Fixed income top 10 holdings	Location	Instrument type	Weight (%)
TREASURY BILL 0.000 07/03/2024 USD	United States	Treasury Bill	0.36
TREASURY BILL 0.000 06/06/2024 USD	United States	Treasury Bill	0.36
TREASURY BILL 0.000 23/05/2024 USD	United States	Treasury Bill	0.27
TREASURY BILL 0.000 04/04/2024 USD	United States	Treasury Bill	0.25
TREASURY BILL 0.000 11/07/2024 USD	United States	Treasury Bill	0.24
TREASURY BILL 0.000 16/05/2024 USD	United States	Treasury Bill	0.22
US TREASURY N/B 1.875 15/02/2051 USD	United States	Government Bond	0.22
US TREASURY N/B 2.000 15/08/2051 USD	United States	Government Bond	0.20
TREASURY BILL 0.000 13/06/2024 USD	United States	Treasury Bill	0.19
US TREASURY N/B 1.625 15/11/2050 USD	United States	Government Bond	0.17

Fixed income geographical allocation (%)



Geographical Allocation (Option Adjusted Duration)	Fund	Reference benchmark	Relative
United States	4.73		
India	0.26		
United Kingdom	0.26		
France	0.16		
Mexico	0.15		
Japan	0.14		
Indonesia	0.11		
Italy	0.10		
Brazil	0.10		
Spain	0.07		
Other Locations	1.40		
Cash	0.01		

Fixed income sector allocation (%)



	3 year total return (%)	Amount based on USD 1000 invested	3 Year Volatility (%)
HSBC Managed Portfolios Fund Limited - World Selection - 4 Class AC	2.92	1,090.16	13.37
Peer Group Average - EAA Fund USD Aggressive Allocation	2.64	1,081.17	12.08
Lowest Returning Fund in Peer Group	-5.67	839.38	6.39
Highest Returning Fund in Peer Group	41.90	2,857.21	26.81
Cash	3.19	1,098.79	0.69

HSBC Managed Portfolios Limited offer a choice of five different risk levels, to be selected by investors depending on factors like their financial goals, time horizon and capacity for loss. Typically, the more risk investors take, the more return they would expect to see. At HSBC Asset Management, we measure risk by volatility – how sharply a Portfolio's share price moves in any given time period (up or down). The higher the volatility, the higher the risk.

The table above shows the Portfolio's return (for the primary share class or hedged currency share class) per year over the last three years (known as annualised) and the level of volatility over the same period. This can be compared against other funds in the peer group, as defined by an independent research company.*

group, as defined by an independent research company*.

An example of a good outcome would be that the HSBC Portfolio return is higher than the peer group's average return and the volatility (risk taken) is lower. However investors should consider their own priorities when it comes to returns and the risk taken to achieve

*Morningstar Categories are used to define the peer group compromising funds they deem similar based on fund objectives and holdings. The average is a median.

Monthly report 31 March 2024 | Share class IC

Follow us on:



HSBC Asset Management

HSBC Global Asset Management (Bermuda) Limited Telephone: +441 299 6644

Email: asset.management@hsbc.bm Website: assetmanagement.hsbc.bm

Glossarv



Important Information

HSBC Global Asset Management (Bermuda) Limited ("AMBM") of 37 Front Street, Hamilton, Bermuda, is a wholly owned subsidiary of HSBC Bank Bermuda Limited (the "Bank"), AMBM and the Bank are licensed to conduct investment business by the Bermuda Monetary Authority. Funds managed by AMBM are offered by Prospectus only in those jurisdictions where they are permitted by law. Persons are required to inform themselves and observe any relevant restrictions. AMBM makes no representation as to the suitability of the funds for investors. Investors should be aware that performance returns are affected by market fluctuations. Investing entails risks, including possible loss of principal. Past performance is no guarantee of future performance. Investors should note that the use of derivatives and investments involving a currency other than their own will create foreign exchange exposure, which involves special risks. It is the aim of the Company to preserve capital and, where applicable, to maintain a stable net asset value per share; these aims are not guaranteed. Additionally, investors should consider their investment objectives, whether or not they can assume these risks and should undertake their own appropriate professional advice. Expressions of opinion contained herein are subject to change without notice. For investors investing via a nominee service provider, the nominee service provider will process the transaction and route all settlement proceeds to you, which may extend the settlement period. Please contact your investment advisor/ introducing agent, or in the absence of those the nominee provider directly, to confirm the settlement period. Issued by HSBC Global Asset Management (Bermuda) Limited Licensed to conduct investment business by the Bermuda Monetary Authority © Copyright HSBC Global Asset Management (Bermuda) Limited 2022. All Rights Reserved. Further information can be found in the prospectus.

Source: HSBC Asset Management, data as at 31 March 2024